Attachment 1

February 2024 Administrative Modifications to the Fiscal Year 2024-2027 Transportation Improvement Program

Existing Project

<u>2016-057</u>: Add one pool project, adjust one pool project funding using existing unallocated funding, and add \$1,780,000 in state Transportation Commission Contingency funds

Title: Region 1 RPP P	ool	Proje	ct Type: Other
TIP-ID: 2016-057	STIP-ID:	Open to Public:	Sponsor: CDOT Region 1
CDOT Region 1 RPP F	Project Scope Pool. Funds projects with RPP		TRACE MEASURE
	Milected Country(les)	Perto	

All pool project funding depicts federal and/or state funding only.

Agency/Project Name	Notes	Cost (1,000s)	Agency/Project Name (Cont)	Notes	Cost (1,000s)	Agency/Project Name (Cont)	Notes	Cost (1,000s)
Small projects/consultants/do seouts		\$8,000	Design		\$2,000	Maintenance Paving Support IDIQ	Regionwide	\$1,000
local agency contributions	Included in various TIP pages	\$5,000	Steel Bridge Girders Cleanout	Regionwide	\$1,000			

Amounts in \$1,000s	Prior Funding	FY24	FY25	FY26	FY27	Future Funding	Tota	al ding
Federal		\$0	\$0	\$0	\$0)		
State (R P P)		\$17,750	\$8,085	\$15,050	\$18,170	1.		
State (TCC)		\$0	\$0	\$0	\$0	•		
Local		\$0	\$0	\$0	\$0	1		
Total		\$0 \$17,750	\$8,085	\$15,050	\$18,170	1	\$0	\$59,05

Revised Project Listing and Funding Table

Agency/Project Name	Notes	Cost (1,000s)	Agency/Project Name (Cont)	Notes	Cost (1,000s)	Agency/Project Name (Cont)	Notes	Cost (1,000s)
Small projects/consultants/clo seouts		\$8,000	Design		\$2,000	Maintenance Paving Support IDIQ	Regionwide	\$5,000
local agency contributions	Included in various TIP pages	\$5,000	Steel Bridge Girders Cleanout	Regionwide	\$1,000	C470/I70 Emergency Bridge Repair		\$1,780

Amounts in \$1,000s	Prior F Funding	-Y24	FY25	FY26	FY27	Future Funding	Total Funding
Federal		\$0	\$0	\$0	\$0		
State (R P P)		\$17,750	\$8,085	\$15,050	\$18,170		
State (TCC)		\$1,780	\$0	\$0	\$0		
Local		\$0	\$0	\$0	\$0		
Total	\$0	\$19,530	\$8,085	\$15,050	\$18,170	\$(\$60,835

<u>2022-077</u>: Add one pool project and \$250,000 in state Legislative funds

Title: Region 4 Rev	italizing Main Streets Pool		Project Type: Multimodal
TIP-ID: 2022-077	STIP-ID: SR47010	Open to Public:	Sponsor: CDOT Region 4
local communities a	Project Scope do's state COVID-19 Recovery Pla s they find innovative ways to reuse safely, while improving multimodal s.	n, investments support e public spaces and help	
	Affected County(ies) Boulder Weld		Performance Measures Bridge Condition Congestion Freight Reliability Pavement Condition Safety Transit Assets Transit Safety Travel Time Reliability

Existing Project

All pool project funding depicts federal and/or state funding only.

Agency/Project Name	Notes	Cost (1,000s)	Agency/Project Name (Cont)	Notes	Cost (1,000s)	Agency/Project Name (Cont)	Notes	Cost (1,000s)
Boulder	Colorado Ave. Multimodal Enhancements	\$1,120	Dacono	Forest Ave. Street Improvements	\$800			

Amounts in \$1,000s	Prior Funding	FY24	FY25		FY26	FY27	Future Funding	Tot Fun	al Iding
Federal			\$0	\$0	\$0	\$	0		
State (Leg)			\$0	\$0	\$0	\$	0		
Local			\$0	\$0	\$0	\$	0		
Total	\$2,40	0	\$0	\$0	\$0	\$	0	\$0	\$2,400

Revised Project Listing and Funding Table

Agency/Project Name	Notes	Cost (1,000s)	Agency/Project Name (Cont)	Notes	Cost (1,000s)	Agency/Project Name (Cont)	Notes	Cost (1,000s)
Boulder	Colorado Ave. Multimodal Enhancements	\$1,120	Dacono	Forest Ave. Street Improvements	\$800	Mead	Town of Mead Regional Trail Extension	\$250

Amounts in \$1,000s	Prior Funding	FY24	FY25	FY26	FY27	Future Funding	Total Funding
Federal		\$0	\$0	\$0	\$0		
State (Leg)		\$250	\$0	\$0	\$0		
Local		\$28	\$0	\$0	\$0		
Total	\$2,400	\$278	\$0	\$0	\$0	\$0	\$2,678

2007-096: Transfer \$4,100,000 in state Surface Treatment funds to I70 Resurfacing: Chief Hosa to W Colfax

Title: Region 1 Surface Treatment Pool Project Type: Roadway Reconstruction TIP-ID: 2007-096 Sponsor: CDOT Region 1 STIP-ID: SR15215 Open to Public: **Project Scope** Projects in CDOT Region 1 to be approved for Pool Funding by Region 1 Director. Affected County(ies) Adams Bridge Condition Arapahoe Congestion Broomfield Freight Reliability Denver Pavement Condition X Douglas Jefferson Safety Transit Assets Transit Safety Travel Time Reliability

Existing Project

All pool project funding depicts federal and/or state funding only.

Total

Agency/Project Name	Notes		Cost (1,000s)	Agenc Name	y/Project (Cont)	Notes		Cost (1,000s)	Agency/Project Name (Cont)	Notes	Cost (1,000s)
CO88 (Federal Blvd)	Alameda Ave 1	to Louisiana Ave	\$8,500	US287		170 to 92nd A	ve	\$10,100	CO83	MP 70.9 to Mississippi	\$6,300
US-85	H. Ranch Pkw	y to C-470	\$3,000	SH-265		I-70 to US-6		\$4,600	US6	19th to Colfax	\$6,500
CO86	Woodlands Blv Access	vd to IREA	\$2,500	CO8		Soda Lakes F	ld to MoIntyre St	\$1,000	125	MP 208 to 44th	\$12,300
C07	125 to US85		\$13,200	Design		Various Locat	ions	\$2,000	Alameda	Bryant to S Lipan St	\$3,500
176	York St to Dah	lia St	\$19,800	176		Emergency R	epair	\$782	C088	W Asbury to W Belleview	\$9,000
US85	176 to 124th A	ve	\$8,100	170		MP 215.7 to M	MP 231	\$9,800	C072	170 to W 52nd	\$5,000
SH-224	1-25 to US-6		\$5,000	US85		Florida to 125		\$3,000	CO121	4th to 37th	\$5,100
US40	MP 252 to 170		\$12,000	CO74		Evergreen DT Gulch	to Cold Springs	\$7,200	Maintenance	Various Locations	\$2,000
SH-391	Hampden Ave	to Jewell Ave	\$4,000	US285		Federal to Da	hlia	\$10,800			
Amounts in \$1,000s	Prior Funding	FY24	FY25	F	Y26	FY27	Future Funding	Total Funding			in a
Federal			\$0	\$0	\$0	\$0)				
State (Surface)		\$40,1	L57 \$	33,364	\$42,187	\$42,684	ŧ.				
Local			\$0	\$0	\$0	\$0)				

\$0 \$175,174

\$16,782 \$40,157 \$33,364 \$42,187 \$42,684

Amounts in \$1,000s	Prior F Funding	FY24	FY25	FY26		Future Funding	Total Funding
Federal		\$0	\$0	\$0	\$0		
State (Surface)		\$36,057	\$33,364	\$42,187	\$42,684		
Local		\$0	\$0	\$0	\$0		
Total	\$16,782	\$36,057	\$33,364	\$42,187	\$42,684	4	\$0 \$171,074

<u>2024-084</u>: Add \$4,100,000 in state Surface Treatment funds transferred from Region 1 Surface Treatment Pool

	Ex	xisting Project		
Title: 170 Resurfacing:	Chief Hosa to W Colfax		Proje	ect Type: Roadway Reconstruction
TIP-ID: 2024-084	STIP-ID:	Open to Public:		Sponsor: CDOT Region 1
	Project Scope		1 and	Sand Detter
Ave) to include guardra defined in the I70 East	il improvements and impler oound Active Traffic Manag sage Signs, Microwave Veh		J. M. MARINE	with the series
Inincorporated	Jefferson			Bridge Condition
				Congestion
				Freight Reliability
			\boxtimes	Pavement Condition
			\boxtimes	Safety
				Transit Assets
				Transit Safety
				Travel Time Reliability

Amounts in \$1,000s	Prior Funding	FY24		FY25	FY26	FY27	Future Funding		tal nding
Federal			\$0	\$0	\$0	\$0	k.		
Federal (SAE)			\$0	\$3,000	\$0	\$0	l.		
State			\$0	\$0	\$0	\$0	È.		
State (Faster-S)			\$0	\$12,800	\$0	\$0	6		
State (R P P)			\$0	\$9,000	\$0	\$0	r i		
State (Surface)			\$0	\$9,500	\$0	\$0	l.		
Local			\$0	\$0	\$0	\$0	0		
Total		\$0	\$0	\$34,300	\$0	\$0		\$0	\$34,30

				<u> </u>			
	Prior Funding	FY24	FY25	FY26	FY27	Future Funding	Total Funding
Federal		\$0	\$0	\$0	\$0		
Federal (SAE)		\$0	\$3,000	\$0	\$0		
State		\$0	\$0	\$0	\$0		
State (Faster-S)		\$0	\$12,800	\$0	\$0		
State (R P P)		\$0	\$9,000	\$0	\$0		
State (Surface)		\$4,100	\$9,500	\$0	\$0		
Local		\$0	\$0	\$0	\$0		
Total	\$0	\$4,100	\$34,300	\$0	\$0	\$1	\$38,400

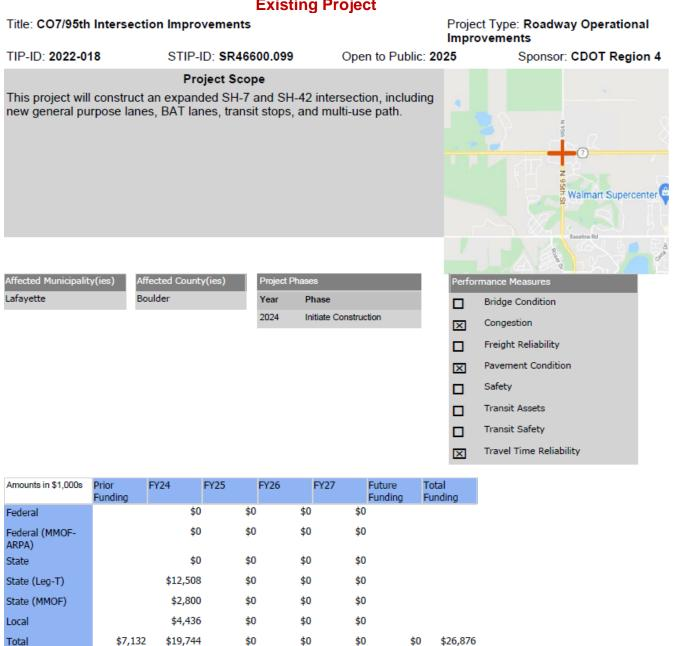
2020-081: Replace \$2,272,000 in federal Surface Transportation Block Grant funding with federal Multimodal Transportation and Mitigation Options Fund-American Rescue Plan Act funds

			isting Project		
Title: CO119 Operatio	onal Improvements:	Boulder	to Longmont		ect Type: Roadway Operational rovements
TIP-ID: 2020-081	STIP-ID: SDF	25000	Open to Public: 2	027	Sponsor: CDOT Region 4
	Project So	ope		al de	and the second
to Longmont. Project v bike/pedestrian impro- and Airport Rd; recons anes at: Jay Rd, 63rd at 63rd St, CO52 and	will design and constr vements at the interse struct CO52 and Hove St, CO52, Niwot Rd, Niwot Rd; Park-n-Rid s Pkwy to Hover St, in	uct: trans ections of er St inter Airport R les at 63n	O119 corridor from Boulde it, intersection, safety and Jay Rd, 63rd St, Niwot Rd sections; queue bypass (d (SB only); BRT stations d St and Niwot Rd; and underpasses and two		Anna Anna Anna Anna Anna Anna Anna Anna
Affected Municipality(ies)	Affected County(ies)	Project 8	Phases	Perfe	ormance Measures
Boulder Longmont Unincorporated	Boulder	Year 2024 2025	Phase Initiate Construction Initiate Construction		Bridge Condition Congestion Freight Reliability Pavement Condition Safety Transit Assets Transit Safety
					Travel Time Reliability

Amounts in \$1,000s	Prior Funding	FY24	FY25	FY26	FY27	Future Funding		otal unding
Federal	-	\$0	\$0	\$0	\$	0		
Federal (MMOF- ARPA)		\$31,158	\$0	\$0) \$(D		
Federal (RAISE)		\$0	\$25,000	\$0	\$	D		
Federal (RTD)		\$0	\$0	\$0	\$	D		
Federal (STBG)		\$0	\$6,775	\$0) \$I	D		
Federal (STBG- PAN)		\$0	\$0	\$0) \$I	D		
Federal (TA-CDOT)		\$0	\$0	\$1,679	si si	D		
State		\$0	\$0	\$0) \$I	D		
State (Leg)		\$33,742	\$22,254	\$0) \$l	D		
State (Leg-T)		\$5,000	\$0	\$0) și	D		
State (PRI)		\$0	\$0	\$0	\$	D		
State (R P P)		\$0	\$0	\$0	\$0)		
Local		\$23,860	\$1,800	\$1,662	\$1,000)		
Total	\$7,05	59 \$93,760	\$55,829	\$3,341	\$1,000) (\$0	\$160,989

Amounts in \$1,000s	Prior Funding	FY24	FY25	FY26	FY27	Future Funding	Tota Fund	
Federal		\$0	\$0	\$0	\$0			
Federal (MMOF- ARPA)		\$33,430	\$0	\$0	\$0			
Federal (RAISE)		\$0	\$25,000	\$0	\$0			
Federal (RTD)		\$0	\$0	\$0	\$0			
Federal (STBG)		\$0	\$4,503	\$0	\$0			
Federal (STBG- PAN)		\$0	\$0	\$0	\$0			
Federal (TA-CDOT)		\$0	\$0	\$1,679	\$0			
State		\$0	\$0	\$0	\$0			
State (Leg)		\$33,742	\$22,254	\$0	\$0			
State (Leg-T)		\$5,000	\$0	\$0	\$0			
State (PRI)		\$0	\$0	\$0	\$0			
State (R P P)		\$0	\$0	\$0	\$0			
Local		\$23,860	\$1,800	\$1,662	\$1,000			
Total	\$7,059	\$96,032	\$53,557	\$3,341	\$1,000	\$	\$0 \$	160,989

2022-018: Replace \$2,272,000 in federal Multimodal Transportation and Mitigation Options Fund-American Rescue Plan Act funding with federal Surface Transportation Block Grant funds. Additionally, split existing state Legislative-Transit funds across fiscal years 2024 and 2025 to ensure 20% match requirements are met in fiscal year 2025



Existing Project

		Revi	sed Fund	ing Table)			
Amounts in \$1,000s	Prior Funding	FY24	FY25	FY26	FY27	Future Funding	Tot Fur	tal nding
Federal		\$0	\$0	\$0	\$0			
Federal (MMOF- ARPA)		\$0	\$0	\$0	\$0	1		
Federal (STBG)		\$0	\$2,272	\$0	\$0			
State		\$0	\$0	\$0	\$0			
State (Leg-T)		\$11,940	\$568	\$0	\$0			
State (MMOF)		\$2,800	\$0	\$0	\$0			
Local		\$4,436	\$0	\$0	\$0			
Total	\$4,860	\$19,176	\$2,840	\$0	\$0		\$0	\$26,876

<u>2020-087</u>: Remove one pool project and transfer \$2,300,000 in state Legislative funding to 30th St Corridor Improvements: Boulder Creek to Arapahoe

Title: Safer Main Streets Pool Project Type: Roadway Operational Improvements STIP-ID: TIP-ID: 2020-087 Open to Public: Sponsor: CDOT Region 1 Project Scope Urban arterial safety investments, with a focus on bicycle and pedestrian mobility. Improvements include shoulders, striping, medians, traffic signals, and safe crossings that align with DRCOG's Vision Zero elements. Pool funding contains both DRCOG and state funding sources. ted County(ies) Regional Bridge Condition Congestion X Freight Reliability **Pavement Condition** Safety X Transit Assets Transit Safety Travel Time Reliability

Existing Project

All pool project funding depicts federal and/or state funding only.

Agency/Project Name	Notes	Cost (1,000s)	Agency/Project Name (Cont)	Notes	Cost (1,000s)	Agency/Project Name (Cont)	Notes	Cost (1,000s)
Arapahoe County	Anapahoe Road at Olathe St Intersection Improvements	\$450	Denver	Mississippi Avenue Vision Zero Safety Project	\$2,132	Lone Tree and Douglas County	C-470 Trail Connector to RTD/Park Meadows LRT	\$1,600
Arapahoe County	S. Federal Blvd. Sidewalk Improvements	\$464	Denver	SH-88/Federal Boulevard Median Gaps	\$3,000	Longmont	SH-119 & Sunset St Intersection Multimodal Safety Improvements (SDR5000)	\$1,200
Boulder	Safer Signals, Safer Streets	\$435	Denver	West Colfax Pedestrian and Transit Improvements + Partial E. Colfax	\$10,000	Morrison	Morrison Main Street Revitalization	\$426
Boulder	28th St. (US 38) and Colorado Ave. Protected Intersection	\$2,104	Derwer	Broadway Comidor Multi- Modal Improvements (Elevate Project)	\$9.600	Nederland	Nederland Crosswalk Improvements	\$280
Bouider	30th Street – Separated Bike Lanes (SH-7/Arapahoe Avenue – Colorado Avenue)	\$2,300	Denver	Federal Blvd Pedestrian Improvement Project	\$3,812	Northglenn	Connect Northgienn Multimodal Improvements	\$560
Bouider County	US 38 Intersections Improvements Project (Lyons to Boulder)	\$240	Douglas County	US Highway 85 Shoulder Widening (Castle Rock Parkway to Daniels Park Road)	\$880	Superior	US 30 Bikeway Extension - Rock Creek Parkway Segment	\$320
Broomfield	US 287/ 120th Avenue Sidepath Infil & Transit Access Improvements	\$2,000	Englewood	West Dartmouth Ave Multimodal Safety	\$1,200	Deriver	Evans Ave Vision Zero Safety Project	\$744
Broomfield	CO 128 / US 36 Bikeway Connection	\$296	Erie	County Line Road Telleen to Evans	\$2,360	Douglas County	C-470 Trail & University Blvd Ped Grade Separation	\$5,120
Broomfield	112th/Uptown Ave. Complete Streets and Railroad Safety Improvements	\$3,542	Lakewood	West Colfax Pedestrian Safety and Infrastructure Project	\$10,000	Parker	Parker Rd (SH-83) Multi-Use Trail/Sidewalk	\$3,200
Centennial	Arapahoe and Clarkson Traffic Signal and Bike Lane Continuation	\$400	Littleton	Mineral Station East Mobility- shed Improvements	\$1,600	RTD	Improving ADA Accessibility in Metro Denver	\$905
Centennial	S Holly St HAWK Signal and Pedestrian Improvements	\$250	Littleton	Prince Street Link Project	\$615	CDOT R1	Urban Arterials Safety Study	\$2,500
Commerce City	Colorado Boulevard Bicycle and Pedestrian Improvements	\$2,720	Lone Tree	Rapid Rectangular Flashing Beacons (RRFBs)	\$248			

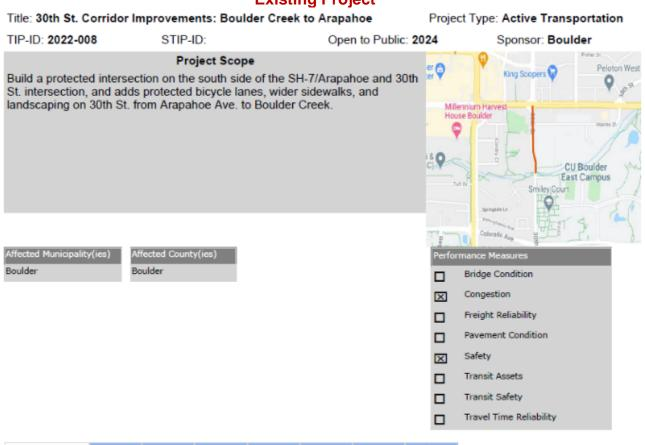
Amounts in \$1,000s	Prior Funding	FY24	FY25 F	FY26			Total Funding
Federal		\$0	\$0	\$0	\$0		
Federal (STBG)		\$0	\$0	\$0	\$0		
State		\$0	\$0	\$0	\$0		
State (Leg)		\$0	\$0	\$0	\$0		
State (Leg-T)		\$0	\$0	\$0	\$0		
Local		\$0	\$0	\$0	\$0		
Total	\$98,269	\$0	\$0	\$0	\$0	\$0	\$98,269

Revised Project Listing and Funding Table

			-	_				
Agency/Project Name	Notes	Cost (1,000s)	Agency/Project Name (Cont)	Notes	Cost (1,000s)	Agency/Project Name (Cont)	Notes	Cost (1,000s)
Arapahoe County	Arapahoe Road at Olathe St Intersection Improvements	\$450	Denver	Mississippi Avenue Vision Zero Safety Project	\$2,132	Longmont	SH-119 & Sunset St Intersection Multimodal Safety Improvements (SDR5000)	\$1,200
Arapahoe County	S. Federal Blvd. Sidewalk Improvements	\$464	Denver	SH-88/Federal Boulevard Median Gaps	\$3,600	Morrison	Morrison Main Street Revitalization	\$426
Boulder	Safer Signals, Safer Streets	\$435	Denver	West Colfax Pedestrian and Transit Improvements + Partial E. Colfax	\$10,000	Nederland	Nederland Crosswalk Improvements	\$280
Boulder	28th St. (US 38) and Colorado Ave. Protected Intersection	\$2,104	Denver	Broadway Corridor Multi- Modal Improvements (Elevate Project)	\$9,600	Northglenn	Connect Northglenn Multimodal Improvements	\$560
Boulder	30th Street – Separated Bike Lanes (SH-7/Arapahoe Avenue – Colorado Avenue)	\$0	Denver	Federal Blvd Pedestrian Improvement Project	\$3,812	Superior	US 36 Bikeway Extension - Rock Creek Parkway Segment	\$320
Boulder County	US 36 Intersections Improvements Project (Lyons to Boulder)	\$240	Douglas County	US Highway 85 Shoulder Widening (Castle Rock Parkway to Daniels Park Road)	\$880	Denver	Evans Ave Vision Zero Safety Project	\$744
Broomfield	US 287/ 120th Avenue Sidepath Infill & Transit Access Improvements	\$2,000	Englewood	West Dartmouth Ave Multimodal Safety	\$1,260	Douglas County	C-470 Trail & University Blvd Ped Grade Separation	\$5,120
Broomfield	CO 128 / US 36 Bikeway Connection	\$296	Erie	County Line Road Telleen to Evans	\$2,360	Parker	Parker Rd (SH-83) Multi-Use Trail/Sidewalk	\$3,200
Broomfield	112th/Uptown Ave. Complete Streets and Railroad Safety Improvements	\$3,542	Littleton	Mineral Station East Mobility- shed Improvements	\$1,600	RTD	Improving ADA Accessibility in Metro Denver	\$905
Centennial	Arapahoe and Clarkson Traffic Signal and Bike Lane Continuation	\$400	Littleton	Prince Street Link Project	\$615	CDOT R1	Urban Arterials Safety Study	\$2,500
Centennial	S Holly St HAWK Signal and Pedestrian Improvements	\$250	Lone Tree	Rapid Rectangular Flashing Beacons (RRFBs)	\$248	Lakewood	West Colfax Pedestrian Safety and Infrastructure Project	\$0
Commerce City	Colorado Boulevard Bicycle and Pedestrian Improvements	\$2,720	Lone Tree and Douglas County	s C-470 Trail Connector to RTD/Park Meadows LRT	\$1,600			
Amounts in \$1,000s	Prior FY24 Funding	FY25	FY26	FY27 Future Funding	Total Funding			
Fodoral		¢O	é0 é0	n ¢0				

	Prior Funding	FY24	FY25	FY26	FY27		Total Funding
Federal		\$0	\$0	\$0	\$0		
Federal (STBG)		\$0	\$0	\$0	\$0		
State		\$0	\$0	\$0	\$0		
State (Leg)		\$0	\$0	\$0	\$0		
State (Leg-T)		\$0	\$0	\$0	\$0		
Local		\$0	\$0	\$0	\$0		
Total	\$85,394	¥ \$0	\$0	\$0	\$0	\$0	\$85,394

2022-008: Transfer \$2,300,000 in state Legislative funding from Safer Main Streets Pool



Existing Project

Amounts in \$1,000s	Prior Funding	FY24	FY25	FY26	FY27	Future Funding	Total Funding
Federal			\$0	\$0	\$0	\$0	
Federal (STBG)			\$0	\$0	\$0	\$0	
State			\$0	\$0	\$0	\$0	
State (MMOF)			\$0	\$0	\$0	\$0	
Local			\$0	\$0	\$0	\$0	
Total	\$4,30	0	\$0	\$0	\$0	\$0	\$0 \$4,300

Amounts in \$1,000s	Prior Funding	FY24	FY25	FY26	FY27		Total Funding
Federal		\$0	\$0	\$0	\$0		
Federal (STBG)		\$0	\$0	\$0	\$0	1	
State		\$0	\$0	\$0	\$0	1	
State (Leg)		\$2,300	\$0	\$0	\$0	1	
State (MMOF)		\$0	\$0	\$0	\$0	1	
Local		\$575	\$0	\$0	\$0	1	
Total	\$4,300	\$2,875	\$0	\$0	\$0	\$0	\$7,175

<u>2022-053</u>: Remove all funding at sponsor's and CDOT request and transfer funds to Federal Blvd BRT: Englewood Station to Wagon Road Park-n-Ride - Precon

Title: Federal Blvd Bus Stop Improvements: 70th to 92nd Project Type: Transit Passenger Facilities TIP-ID: 2022-053 STIP-ID: Open to Public: 2025 Sponsor: Westminster Coll CO **Project Scope** Design and construct concrete bus pads and bus stop amenities at 12 bus stops along Federal Blvd. 14.1 C NINg Sood AL MORE 0 12 Berklay mother n ann ran Performance Measures Affected Municipality(ies) Affected County(ies) Project Phy Westminster Adams Year Phase **Bridge Condition** 2024 Initiate Construction Congestion X Freight Reliability **Pavement Condition** X Safety Transit Assets X Transit Safety X Travel Time Reliability

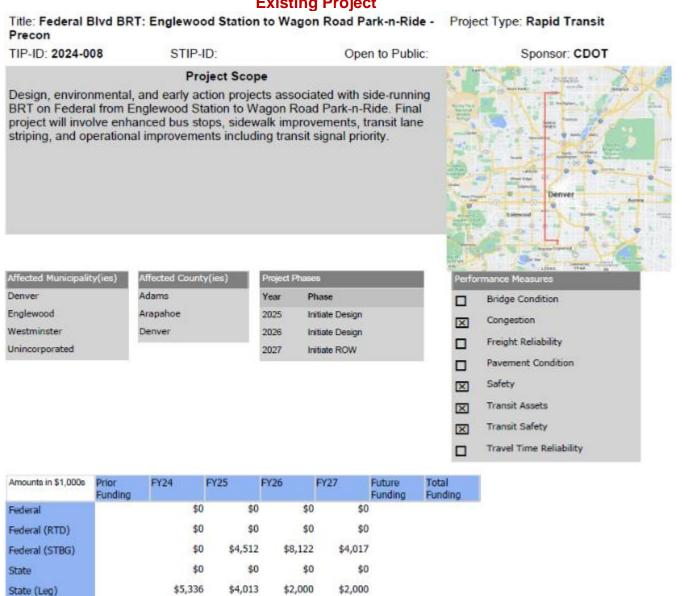
Amounts in \$1,000s	Prior Funding	FY24	FY25	FY26	FY27	Future Funding	Total Funding
Federal (CRP)		\$17	0 \$0	\$0	\$0)	
Federal (MMOF- ARPA)		\$21	9 \$0	\$0	0 \$0	1	
State		\$	0 \$0	\$0	\$0	E.	
Local		\$5	0 \$0	\$0	\$0	i.	
Total	\$44	6 \$43	9 \$0	\$0	\$0	\$	\$879

Revised Funding Table

	Prior Funding	FY24	FY25	FY26	FY27	Future Funding	Total Funding	
Federal (CRP)		\$0	\$0	\$0	\$0)		
Federal (MMOF- ARPA)		\$0	\$0	\$0	\$0)		
State		\$0	\$0	\$0	\$0)		
Local		\$0	\$0	\$0	\$0)		
Total	\$0	\$0	\$0	\$0	\$0) \$	\$0	\$0

Existing Project

2024-008: Add \$340,000 in federal Carbon Reduction Program funds, \$439,000 in federal Multimodal Transportation and Mitigation Options Fund-American Rescue Plan Act funds, and \$100,000 local match transferred from Federal Blvd Bus Stop Improvements: 70th to 92nd



\$8,063

\$3,950

\$20,538

\$6,000

\$11,336

\$0

\$0

State (Leg-T)

Local

Total

\$5,453

\$1,750

\$17,325

\$8,133

\$14,150

\$0

\$0

\$63,349

Existing Project

Amounts in \$1,000s	Prior Funding	FY24	FY25	FY26	FY27	Future Funding	Total Funding	
Federal		\$0	\$0	\$0	\$0			
Federal (CRP)		\$0	\$340	\$0	\$0			
Federal (MMOF- ARPA)		\$0	\$439	\$0	\$0			
Federal (RTD)		\$0	\$0	\$0	\$0			
Federal (STBG)		\$0	\$4,512	\$8,122	\$4,017			
State		\$0	\$0	\$0	\$0			
State (Leg)		\$5,336	\$4,013	\$2,000	\$2,000			
State (Leg-T)		\$6,000	\$8,063	\$5,453	\$8,133			
Local		\$0	\$4,050	\$1,750	\$0			
Total	\$0	\$11,336	\$21,417	\$17,325	\$14,150	\$	0 \$64,228	