- To: Chair and Members of the Board of Directors
- From: Douglas W. Rex, Executive Director

Subject: November 2023 Administrative Modifications to the Fiscal Year 2024-2027 Transportation Improvement Program

Date: November 15, 2023

SUMMARY

- Per the Board-adopted <u>Policies for Transportation Improvement Program</u> <u>Development</u>, Administrative Modifications to the <u>Fiscal Year 2024-2027</u> <u>Transportation Improvement Program</u> are reviewed and processed by staff before being presented to the Board as an informational item. They are then emailed to the Transportation Improvement Program Notification List and posted on the <u>Fiscal Year</u> <u>2024-2027 Transportation Improvement Program web page</u>. Administrative Modifications represent minor changes to Transportation Improvement Program projects not defined as "regionally significant changes" for air quality conformity findings or per Colorado Department of Transportation definition.
- The Transportation Improvement Program Notification List includes the members of the Transportation Advisory Committee, the Regional Transportation Committee, project sponsors, staff of various federal and state agencies, and other interested parties. If you wish to be added or removed from the Transportation Improvement Program Notification List, please contact Todd Cottrell at <u>tcottrell@drcog.org</u>.
- The projects included in these Administrative Modifications are listed below. The attached describes these modifications, with highlighted items depicting project revisions.

TIP ID#	Sponsor	Title	Reason for Amendment	New/Removed Funding	Internal Funding Shifts
2005-072	CDOT Region 1	US6/Wadsworth Interchange Reconstruction	Add new funding	Add \$2,898,000 in state Transportation Commission Contingency funds	None
2007-096	CDOT Region 1	Region 1 Surface Treatment Pool	Remove five completed pool projects, modify thirteen pool projects, and add one pool project	Remove \$775,000 in state Surface Treatment funds	None
2008-105	CDOT	CDOT FASTER Transit Pool	Transfer one pool project to Transit Capital Program and modify one pool project	Remove \$199,000 in state FASTER- Transit funds	None
2018-004	CDOT	Transit Capital Program (FTA 5339)	Transfer one pool project from CDOT FASTER Transit Pool	Add \$207,000 in federal Section 5339 funds	None
2020-090	Boulder	47 th /BNSF: Missing Sidewalks	Correct funding type	None	None

PROJECTS TO BE MODIFIED

TIP ID#	Sponsor	Title	Reason for Amendment	New/Removed Funding	Internal Funding Shifts
2024-011	RTD	Light Rail Level Boarding Feasibility Study	Shift all funding into Fiscal Year 2024	None	None

2005-072: Add \$2,898,000 in state Transportation Commission Contingency funds

Existing Project

Title: US6/Wadsworth Interchange Reconstruction

TIP-ID: 2005-072

STIP-ID: SDR7066

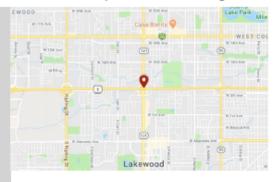
Open to Public: 2025

Project Type: Roadway Capacity 25 Sponsor: CDOT Region 1

Project Scope

Phase I: Begin environmental assessment for Wadsworth Blvd (SH-121) from 4th Ave to 13th Ave including US-6 interchange reconstruction [\$500,000 of STP-Metro funds in FY 2005 and \$6 million of RPP funds in FY2006] Phase II: Replace US-6 and Wadsworth Blvd interchange including improvements and widening to Wadsworth Blvd [\$17.5 million of RPP funds in FY 2010 for design and right-of-way].

The Legislative funding in FY 2022-2024 will cover ROW, utilities, final design and construction to completely reconstruct the interchange including improved traffic turning movements, noise walls, permanent water quality improvements, and enhanced bicycle and pedestrian facilities.



Affected Municipality(ies)	Affeo
Lakewood	Jeffe

ffected County(ies) efferson

Perfo	rmance Measures
\mathbf{X}	Bridge Condition
\mathbf{X}	Congestion
	Freight Reliability
	Pavement Condition
\mathbf{X}	Safety
	Transit Assets
	Transit Safety
	Travel Time Reliability

Amounts in \$1,000s	Prior Funding	FY24	FY25	FY26	FY27	Future Funding	Total Funding
Federal		\$0	\$0	\$0	\$0		
State (FASTER-B)		\$0	\$0	\$8,000	\$12,000		
State (Leg)		\$10,000	\$0	\$0	\$0		
Local		\$0	\$0	\$0	\$0		
Total	\$92,000	\$10,000	\$0	\$8,000	\$12,000	\$(\$122,000

Revised Funding Table

Amounts in \$1,000s	Prior Funding	FY24	FY25	FY26	FY27	Future Funding	Total Funding
Federal		\$0	\$0	\$0	\$0		
State (FASTER-B)		\$0	\$0	\$8,000	\$12,000		
State (Leg)		\$10,000	\$0	\$0	\$0		
State (TCC)		\$2,898	\$0	\$0	\$0		
Local		\$0	\$0	\$0	\$0		
Total	\$92,000	\$12,898	\$0	\$8,000	\$12,000	\$0	\$124,898

<u>2007-096</u>: Remove five completed pool projects, modify thirteen pool projects, add one pool project, and remove \$775,000 in state Surface Treatment funds

Existing Project

Title: Region 1 Surface	e Treatment Pool		Project Type: Roadway Reconstruction
TIP-ID: 2007-096	STIP-ID: SR15215	Open to Public:	Sponsor: CDOT Region 1
Projects in CDOT Regio Director.	Project Scope on 1 to be approved for Pool Fu	inding by Region 1	
	Affected County(ies)		Performance Measures

Affected County(ies)
Adams
Arapahoe
Broomfield
Denver
Douglas
Jefferson

12	
Perfo	rmance Measures
	Bridge Condition
	Congestion
	Freight Reliability
\mathbf{X}	Pavement Condition
	Safety
	Transit Assets

- Transit Safety
- Travel Time Reliability

All pool project funding depicts federal and/or state funding only.

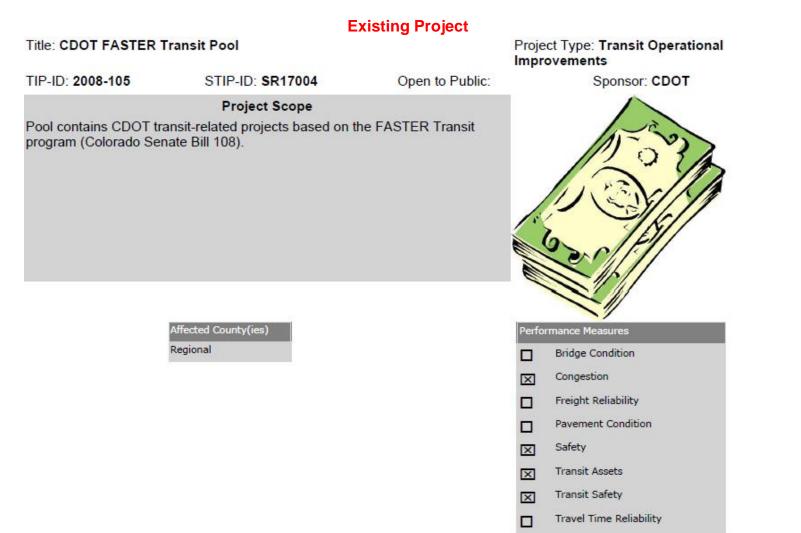
Agency/Project Name	Notes		Cost (1,000s)	Agency Name (/Project Cont)	No	tes		Cost (1,000s)	Agency/Pro Name (Con	Notes	Cost (1,000s)
SH-88 (Federal Blvd)	Alameda Ave to	Louisiana Ave	\$3,000	SH-72		1-70) to Indiana St		\$4,000	US85	Florida to 125	\$3,00
US-85	H. Ranch Pkwy t	o C-470	\$3,000	US-40		MP	252 to I-70		\$7,000	US287	Evergreen DT to Cold Springs Gulch	\$7,200
1-70	Floyd Hill to Chie	f Hosa	\$18,000	SH-391		Har	mpden A <mark>v</mark> e to Je	well Ave	\$4,000	US285	Federal to Dahlia	\$10,800
SH-86	Woodlands Blvd Access	to IREA	\$8,000	US-287		1-70) to 92nd Ave		\$6,600	125	CO83 to Mississippi	\$6,300
SH-7	I-25 to US-85		\$8,000	SH-265		1-70	to US-6		\$4,600	US6	19th to Colfax	\$6,500
1-76	York St to Dahlia	St	\$21, <mark>0</mark> 00	SH-8		Soc	da Lakes Rd to B d	ear Creek	\$1,000	125	23rd to 44th	\$12,300
US-85	I-76 to 124th Ave	e	\$4,000	SH-83		Stro	oh Rd to Hilltop F	ld	\$8,300	Alameda	Bryant to 125	\$3,500
SH-224	1-25 to US-6		\$5,000	Design		Var	ious Locations		\$2,000	CO88	W Asbury to W Belleview	\$9,000
SH-2	MLK Blvd to US-	6	\$3,000	176		Em	ergency Repair		\$782	CO72	170 to W 52nd	\$5,000
SH-93	US-6/SH-58 to 5	8th Ave	\$4,000	170		MP	215.7 to MP 22		\$9,200	CO121	4th to 37th	\$5,100
Amounts in \$1,000s	Prior Funding	FY24	FY2	5	FY26	F		Future Funding	Tot Fun	al ding		
Federal			\$0	\$0)	\$0	\$0				lighlighted project	ato
State (Surface)		\$40	,157	\$33,364	\$42,8	823	\$42,823				lighlighted project to be removed.	15
Local			\$0	\$0)	\$0	\$0					
Total	\$16,78	32 \$40	,157	\$33,364	\$42,8	823	\$42,823		\$0 \$	175,949		

Revised Project Listing and Funding Table

Agency/Project Name	Notes	Cost (1,000s)	Agency/Project Name (Cont)	Notes	Cost (1,000s)	Agency/Project Name (Cont)	Notes	Cost (1,000s)
CO88 (Federal Blvd)	Alameda Ave to Louisiana Ave	\$8,500	US287	170 to 92nd Ave	\$10,100	CO83	MP 70.9 to Mississippi	\$6,300
US-85	H. Ranch Pkwy to C-470	\$3,000	SH-265	I-70 to US-6	\$4,600	US6	19th to Colfax	\$6,500
CO86	Woodlands Blvd to IREA Access	\$2,500	CO8	Soda Lakes Rd to McIntyre St	\$1,000	125	MP 208 to 44th	\$12,300
C07	125 to US85	\$13,200	Design	Various Locations	\$2,000	Alameda	Bryant to S Lipan St	\$3,500
176	York St to Dahlia St	\$19,800	176	Emergency Repair	\$782	C088	W Asbury to W Belleview	\$9,000
US85	176 to 124th Ave	\$8,100	170	MP 215.7 to MP 231	\$9,800	C072	170 to W 52nd	\$5,000
SH-224	I-25 to US-6	\$5,000	US85	Florida to 125	\$3,000	CO121	4th to 37th	\$5,100
US40	MP 252 to 170	\$12,000	C074	Evergreen DT to Cold Springs Gulch	\$7,200	Maintenance	Various Locations	\$2,000
SH-391	Hampden Ave to Jewell Ave	\$4,000	US285	Federal to Dahlia	\$10,800			

Amounts in \$1,000s	Prior Funding	FY24	FY25	FY26	FY27	Future Funding	Total Funding
Federal		\$0	\$0	\$0	\$0		
State (Surface)		\$40,157	\$33,364	\$42,187	\$42,684		
Local		\$0	\$0	\$0	\$0		
Total	\$16,782	\$40,157	\$33,364	\$42,187	\$42,684	4	\$0 \$175,174

2008-105: Transfer one pool project to Transit Capital Program, modify one pool project, and remove \$199,000 in state FASTER-Transit funds



All pool project funding depicts federal and/or state funding only	1.
--	----

Agency/Project Name	No	tes		Cost (1,000s)	Agency/Pr Name (Cor		Notes	U)		Cost (1,000s)	Agency/Project Name (Cont)	Notes	Cost (1,000s)
RTD		st Colfax/15L Tran nancements Proje		\$770	VIA		Bus Ca	Bus Cameras (FY21)		\$151	Boulder	3 Replacement Buses (FY23)	\$938
RTD		eral PnR Bridge F 17)	Rehab	\$57	DRCOG			ASTER Set-Aside (2020-079)	See	\$0	VIA	Equipment (FY23)	\$278
RTD		omton PnR Passer enities (FY17)	nger	\$308	VIA		Facility (FY23)	Security Improven	nents	\$120	VIA	Construction (FY23)	\$96
RTD	US- (FY	-36 and Sheridan 18)	PnR	\$1,500	RTD		East M (FY23)	etro Roof Replacer	ment	\$3,171	VIA	Maintenance Equipment (FY24)	\$71
RTD Bus Replacements (F		Y20)	\$2,000	RTD	RTD		Shops Hoist ement (FY23)		\$2,929	VIA	Facility Design (FY24)	\$96	
Boulder	Veh	nicle Replacement	(FY21)	\$323	VIA		2 Repla	acement Vans (FY2	23)	\$158	VIA	Software Equipment (FY24)	\$207
Amounts in \$1,0	00s	Prior Funding	FY24		FY25	FY26			Futur Fund		Total Funding		
Federal				\$0	\$()	\$0	\$0			r		
State (Faster-T)			\$7,690	\$3,210	5 \$	3,000	\$3,000				Highlighted proje be removed.	
Local				\$1,094	\$804	1	\$750	\$750					
Total		\$6,913	3	\$8,784	\$4,020) (3,750	\$3,750		\$0	\$27,217		

Revised Project Listing and Funding Table

Agency/Project Name	Notes	Cost (1,000s)	Agency/Project Name (Cont)	Notes	Cost (1,000s)	Agency/Project Name (Cont)	Notes	Cost (1,000s)
RTD	East Colfax/15L Transit Enhancements Project	\$770	VIA	Bus Cameras (FY21)	\$151	Boulder	3 Replacement Buses (FY23)	\$938
RTD	Mineral PnR Bridge Rehab (FY17)	\$57	DRCOG	HST/FASTER Set-Aside (See TIP-ID 2020-079)	\$0	VIA	Equipment (FY23)	\$278
RTD	Thornton PnR Passenger Amenities (FY17)	\$308	VIA	Facility Security Improvements (FY23)	\$120	VIA	Construction (FY23)	\$96
RTD	US-36 and Sheridan PnR (FY18)	\$1,500	RTD	East Metro Roof Replacement (FY23)	\$3,171	VIA	Maintenance Equipment (FY24)	\$71
RTD	Bus Replacements (FY20)	\$2,000	RTD	District Shops Hoist Replacement (FY23)	\$2,929	VIA	Facility Design (FY24)	\$96
Boulder	Vehicle Replacement (FY21)	\$323	VIA	2 Replacement Vans (FY23)	\$166			

	Prior Funding	FY24	FY25	FY26		Future Funding	Tot Fun	al ding
Federal		\$0	\$0	\$0	\$0			
State (Faster-T)		\$7,483	\$3,216	\$3,000	\$3,000			
Local		\$1,042	\$804	\$750	\$750			
Total	\$6,924	\$8,525	\$4,020	\$3,750	\$3,750	\$	0	\$26,969

2018-004: Transfer one pool project from CDOT FASTER Transit Pool and add \$207,000 in federal Section 5339 funds

					E	cisting	Project				
Title: Transit C	apital Pr	ogram (F	TA 533	9)				Pro	ject Type: Tra r	nsit Vehicles	
TIP-ID: 2018-0	04	STIF	P-ID:			0	pen to Publi	C:	Spon	sor: CDOT	
Expends 5339	grant fun		roject S	· · · · · · · · · · · · · · · · · · ·	banize	ed areas		In case of the		ity for Life	
		Affected Cou Regional	nty(ies)						Freight Reliabi Pavement Cor Safety Transit Assets	on lity idition	
All pool project Agency/Project Name	funding dep Notes	icts federal a	Cost (1,000s)	te funding Agency/I Name (C	Project	Notes		Cost (1,000s)	Agency/Project Name (Cont)	Notes	Cost (1,000s)
VIA	2 Vehicle Repl	acements	\$180	VIA		2 Vehicle	Expansion (FY23)	\$303	VIA	Diesel Bus Replacement	\$118
VIA	(FY21 Small U 9 Vehicle Repl (FY23)		\$728	VIA		9 Van Re	eplacements (FY24)	\$610	VIA	(FY24) 2 Bus Expansion (FY24)	\$303
Amounts in \$1,000s	Prior Funding	FY24	FY25	FY2	:6 ¢(FY27	Future Funding	Total Funding			

Federal (5339)		\$1,031	\$0	\$0	\$0		
State		\$0	\$0	\$0	\$0		
Local		\$258	\$0	\$0	\$0		
Total	\$2,773	\$1,289	\$0	\$0	\$0	\$0	\$4,062

Revised Project Listing and Funding Table

Agency/Project Name	Notes	Cost (1,000s)	Agency/Project Name (Cont)	Notes	Cost (1,000s)	Agency/Project Name (Cont)	Notes	Cost (1,000s)
VIA	2 Vehicle Replacements (FY21 Small Urban)	\$180	VIA	9 Van Replacements (FY24)	\$610	VIA	Software Improvements (FY24)	\$207
VIA	9 Vehicle Replacements (FY23)	\$728	VIA	Diesel Bus Replacement (FY24)	\$118			
VIA	2 Vehicle Expansion (FY23)	\$303	VIA	2 Bus Expansion (FY24)	\$303			

Amounts in \$1,000s	Prior Funding	FY24	FY25	FY26		Future Funding	Total Funding
Federal (5339)		\$1,238	\$0	\$0	\$0		
State		\$0	\$0	\$0	\$0		
Local		\$310	\$0	\$0	\$0		
Total	\$2,773	\$1,548	\$0	\$0	\$0	\$0	\$4,321

<u>2020-090</u>: Correct funding type from Denver Regional Council of Governments - Transportation Alternatives to Colorado Department of Transportation - Transportation Alternatives

Existing Project

Title: 47th/BNSF: Miss	Project Scope truct missing sidewalks on 47th St. north and sou ing. Project uses CDOT-allocated TA funding.	Proje	ect Type: Active Transportation
TIP-ID: 2020-090	STIP-ID:	Open to Public: 2024	Sponsor: Boulder
	walks on 47th St. north and	-	ann Twen wetawer Q Prosterer
Affected Municipality(ies) Boulder		Perfo	rmance Measures Bridge Condition Congestion Freight Reliability Pavement Condition Safety Transit Assets Transit Safety Travel Time Reliability

Amounts in \$1,000s	Prior Funding	FY24		FY25	FY26		FY27		Future Funding		otal Funding
Federal (TA- DRCOG)			\$0	\$	0	\$0		\$0)		
State			\$0	\$	0	\$0)	\$0)		
Local	L .		\$0	Ś	0	\$0)	\$0)		
Total	\$63	36	\$0	ı ş	0	\$0)	\$0		\$0	\$636

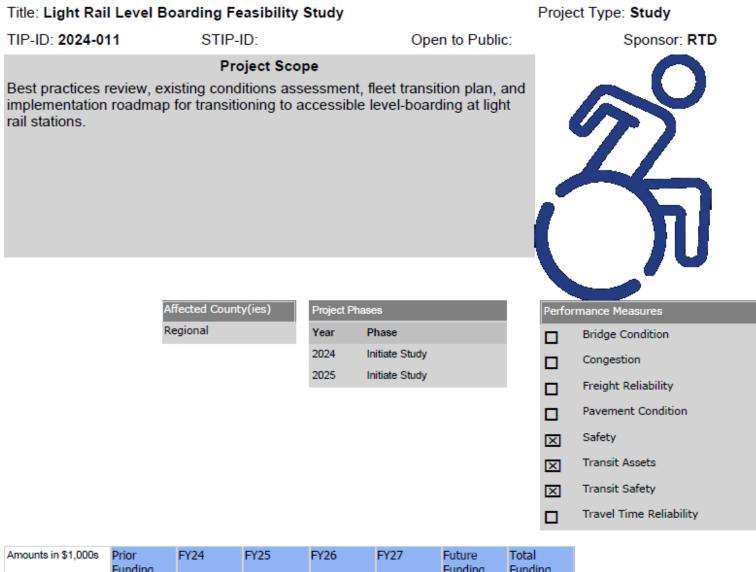
Revised Funding Table

	Prior Funding	FY24	FY25	FY26		Future Funding	Total Funding
Federal (TA-CDOT)		\$0	\$0	\$0	\$0		
State		\$0	\$0	\$0	\$0	1	
Local		\$0	\$0	\$0	\$0	1	
Total	\$636	\$0	\$0	\$0	\$0	\$0	\$636

Administrative Modification – November 2023

2024-011: Shift all funding into Fiscal Year 2024

Existing Project



,	Funding					Funding	Funding
Federal (STBG)		\$800	\$400	\$0	\$0		
State		\$0	\$0	\$0	\$0		
Local		\$200	\$100	\$0	\$0		
Total	\$0	\$1,000	\$500	\$0	\$0	\$0	\$1,50

Revised Funding Table

Amounts in \$1,000s	Prior Funding	FY24	FY25	FY26		Future Funding	Total Funding
Federal (STBG)		\$1,200	\$0	\$0	\$0		
State		\$0	\$0	\$0	\$0		
Local		\$300	\$0	\$0	\$0		
Total	\$0	\$1,500	\$0	\$0	\$0	\$0	\$1,500