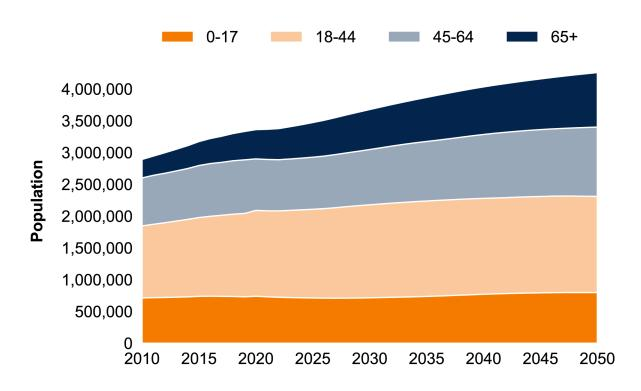
Appendix A: Profile of the Denver region

To provide an adequate overview of the current economic environment for the Denver region, Appendix A offers charts and graphs to help readers understand the demographics as well as economic drivers that exist in the region. In addition to a demographic profile, the data provides insights into current conditions for industry sectors, housing costs and workforce.



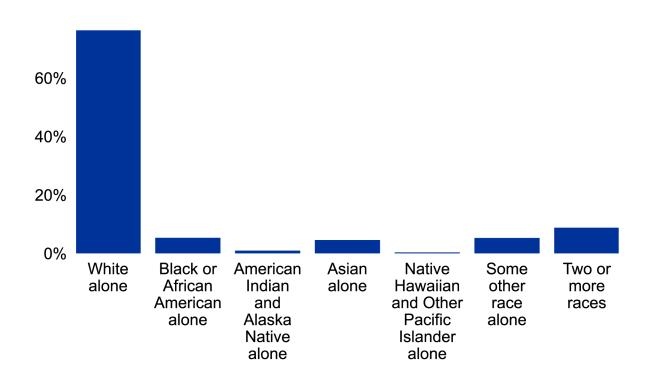
If you have difficulty using this document's content, please email access@drcog.org or call 303-455-1000.

Regional population forecast by age group



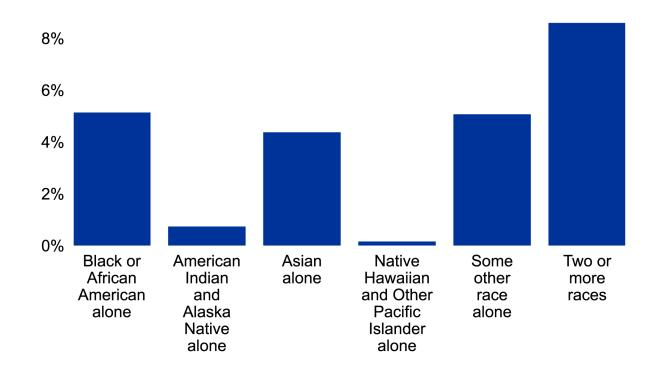
Colorado Department of Local Affairs, State Demography Office. (2022) 2021-2050 Population Forecast

Regional racial composition



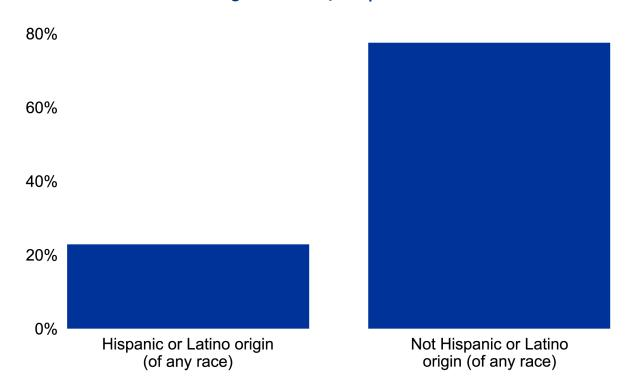
U.S. Census Bureau. (2023) 2017-2021 American Community Survey, five-year estimates

Regional racial composition (excluding white alone)



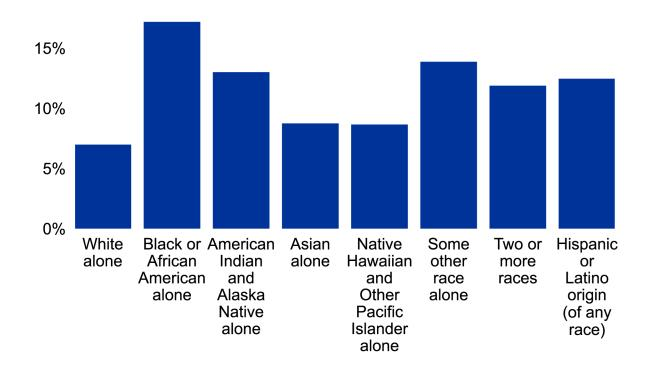
U.S. Census Bureau. (2023) 2017-2021 American Community Survey, five-year estimates

Regional ethnicity composition

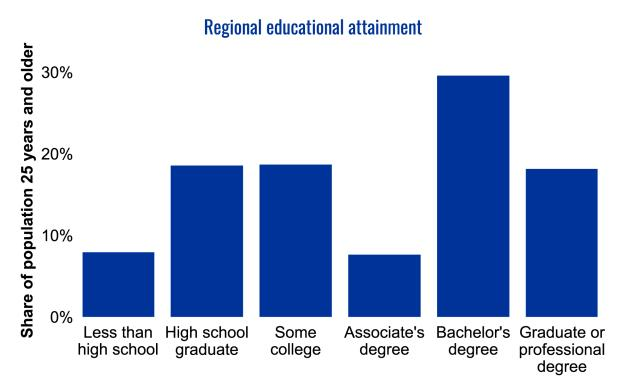


U.S. Census Bureau. (2024) 2017-2021 American Community Survey 5-year estimates

Regional poverty rate by race and ethnicity



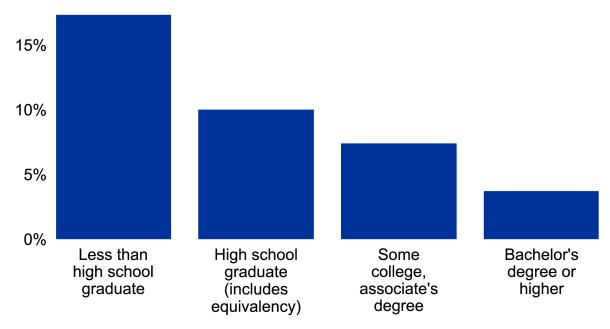
U.S. Census Bureau. (2023) 2017-2021 American Community Survey, five-year estimates



Highest level of educational attainment

U.S. Census Bureau. (2023) 2017-2021 American Community Survey, five-year estimates

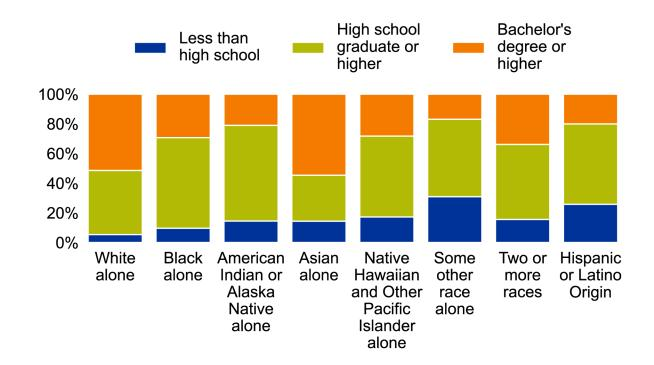
Regional poverty rate by educational attainment



Highest level of educational attainment

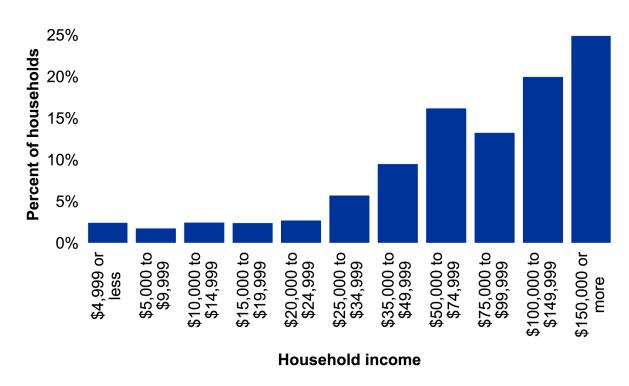
U.S. Census Bureau. (2023) 2017-2021 American Community Survey, five-year estimates

Educational attainment by race and ethnicity



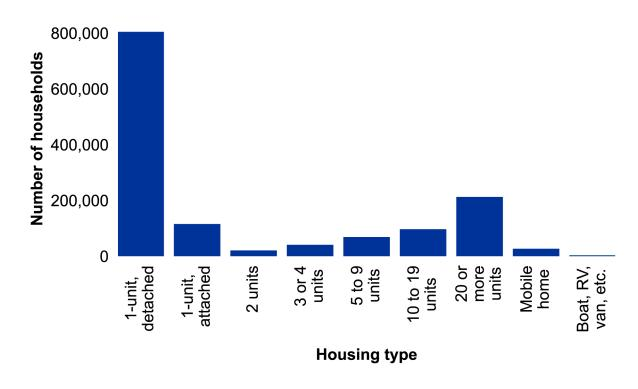
U.S. Census Bureau. (2023) 2017-2021 American Community Survey, five-year estimates

Regional household income distribution



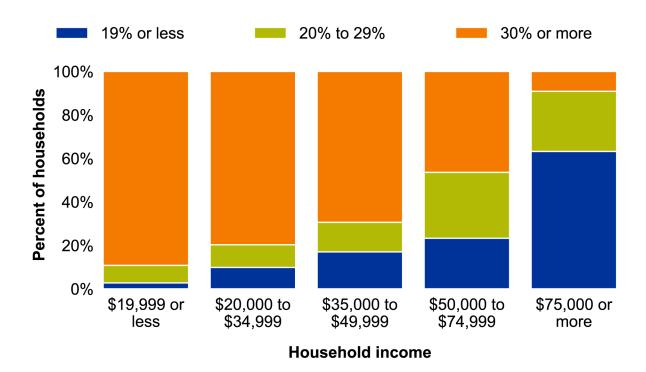
U.S. Census Bureau. (2023) 2017-2021 American Community Survey, five-year estimates

Households by housing type



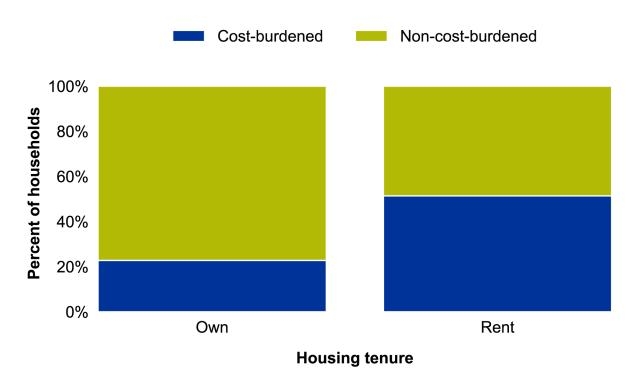
U.S. Census Bureau. (2023) 2017-2021 American Community Survey, five-year estimates

Housing costs as a percent of household income



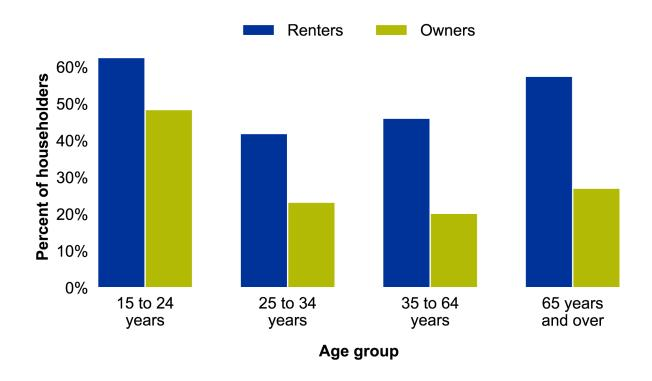
U.S. Census Bureau. (2023) 2017-2021 American Community Survey, five-year estimates

Housing costs by tenure



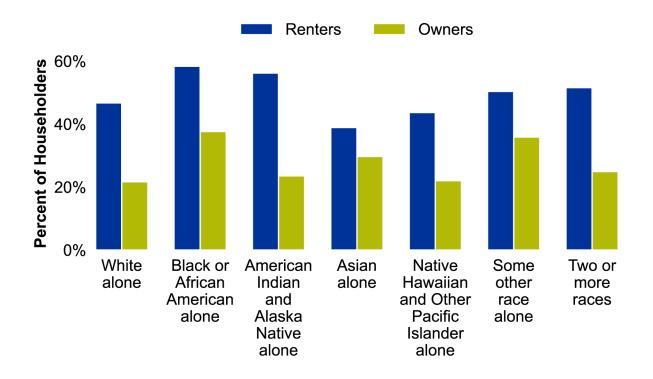
U.S. Census Bureau. (2023) 2017-2021 American Community Survey, five-year estimates

Share of cost-burdened householders by age group and tenure



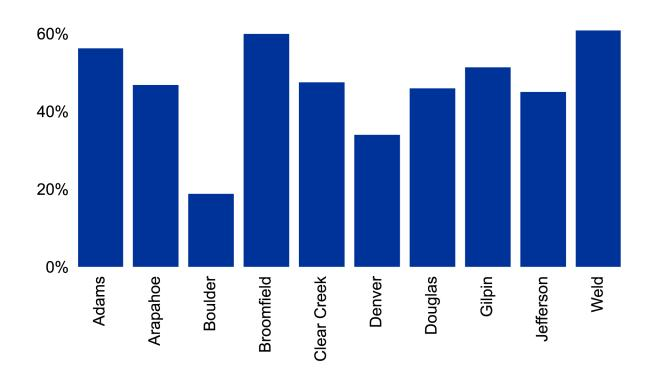
U.S. Census Bureau. (2023) 2017-2021 American Community Survey five-year estimates

Share of cost-burdened householders by race and tenure



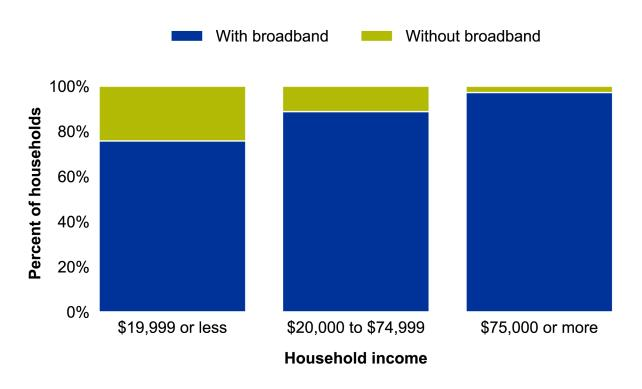
U.S. Census Bureau. (2023) 2017-2021 American Community Survey, five-year public use microdata sample

Share of workers commuting out of county by county of residence



U.S. Census Bureau. (2023) 2017-2021 American Community Survey, five-year estimates

Broadband access by household income



U.S. Census Bureau. (2023) 2017-2021 American Community Survey, five-year estimates